# Preliminary Product Brief

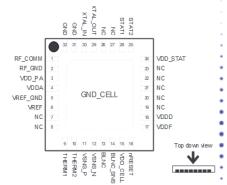


### **DKCMS Core Cell Monitor**

The DK8102-AQ-25 Cell Monitor is an intelligent sensing, monitoring, and reporting device. The Cell Monitor is connected to each cell in a battery pack and is powered from the cell itself. It operates as an element within the Dukosi Cell Monitoring System (DKCMS) along with Dukosi's DK8202-AR-25 System Hub, proprietary protocol C-SynQ® and the DKCMS Library API.

In addition to continually monitoring voltage and temperature, the DK8102-AQ-25 checks the values against user-configured limits before reporting data to the BMS Host via the Dukosi System Hub. Communication to the System Hub is enabled by Dukosi's proprietary C-SynQ® protocol via a single bus antenna providing a reliable, contactless cell monitoring network.

# DUK DK8102



#### **Features**

- High accuracy, per-cell voltage measurement
- Multiple temperature measurements per cell:
  - On-chip die temperature sensor
  - Additional inputs for external thermistors
- Configurable min/max limits with limit breach reporting
- Secure, robust, contactless communication to the Host via the Dukosi System Hub
- Passive cell balancing with configurable stop mechanisms
- Active, Low Power, and Hibernate modes
- Fault reporting
- Cell Passport enabling lifetime on-chip storage of cell provenance data
- Unique Cell Monitor ID stored on-chip
- AEC-Q100 qualified

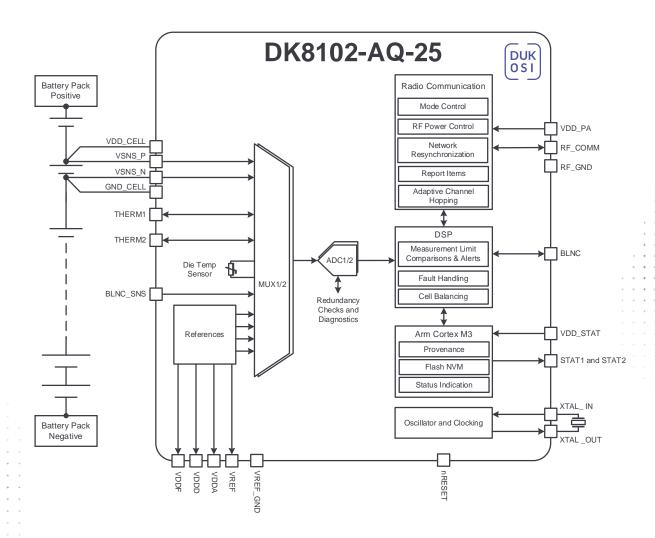
#### **Benefits**

- Optimize battery utilization with high-accuracy voltage and temperature measurements and synchronization of measurements across every cell
- Enhanced safety with per-cell, 24/7 temperature and voltage monitoring
- Contactless communication using Dukosi C-SynQ and a single bus antenna enables:
  - Wired-like, star-network behavior and security, with predictable communication latency
  - Inherent isolation of the BMS from the pack HV simplifying the BMS design
  - Reduced BOM, with potential failure modes designed out as complexities associated with wire harnesses and connectors are eliminated
  - Simplified pack design, manufacturing, and test
- Enable a circular economy and sustainable battery chain with Cell Passport data stored on-chip and accessible without the need of a BMS



# **DKCMS Core Cell Monitor**

# **Block Diagram**



# Preliminary Product Brief



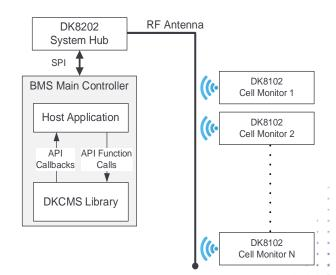
# **DKCMS Core Cell Monitor**

#### **Use Case**

A DK8102-AQ-25 Cell Monitor is connected to each cell in a battery pack and is powered from the cell itself. Bi-directional communication between the BMS Host and each Cell Monitor is facilitated by a Dukosi DK8202-AR-25 System Hub, using the Dukosi C-SynQ® protocol with contactless communication via a single bus antenna.

## **Applications**

- Multi-cell Li-ion battery systems
- Grid scale utility, commercial and industrial, and residential BESS
- Industrial power systems, and robotics
- Automotive
- Compatible with a range of cell chemistries and pack architectures



# **Key Parameters**

Parameter	Typical Value	Comments	
	$(At T_A = 25 °C)$		
Cell Voltage	1.4 V to 5.0 V	Supports a range of cell chemistries	
		Note Full feature set available between 2.19 V and 5 V	
Voltage Total Measurement Error (TME)	± 0.6 mV		
Die Temperature Sensor Accuracy	±2°C		
THERM1/2 Accuracy	± 0.6 mV	Supports up to two external thermistors	
RF Band	2.402 GHz to 2.480 GHz	Near-field communication, employing adaptive channel hopping for robustness and EMC performance	
RF Data Rate	2 Mbit/s		
Cell Balancing Current (max)	200 mA	This is based on the internal NFET. Balancing currents >200 mA can be supported through the use of an external FET	
Active Mode Rate	10 Hz	Rate is for measurement and reporting	
Low Power Mode Rate	0.1 Hz	Rate is for measurement and reporting	
Hibernate Mode Rate	0.1 Hz	Rate is for measurement only	
Cell Passport Data Storage	2 KiB		
Operating Temperature Range	-40 °C to +105 °C	AEC-Q100 (Grade 2)	

Revision 1.1 Page 3 of 4

# **Preliminary Product Brief**



# **DKCMS Core Cell Monitor**

# **Ordering Information**

Part Number	Description	Packaging	MOQ
DK8102-AQ-25/C	Cell Monitor, AEC-Q100 (Grade 2), packaged	Cut Tape	1
DK8102-AQ-25/R	in a 5 mm x 5 mm, 32-pin QFN	13" Reel	5000

#### **Disclaimer**

This instrument is a prototype only, intended for use under laboratory conditions and must not be used in equipment, systems or apparatus used directly or indirectly outside laboratory conditions. Dukosi Limited cannot be held responsible for any damage to persons or equipment resulting from disregard of this disclaimer.

Information in this document is provided solely to enable system and software implementers to use Dukosi Limited products. There are no express or implied copyright licenses granted hereunder to design or fabricate any integrated circuits or integrated circuits based on the information in this document. Dukosi Limited reserves the right to make changes without further notice to any products herein. Dukosi Limited makes no express or implied warranty, representation or guarantee regarding the suitability of its products for any particular purpose. Dukosi Limited provide no warranty that the products comply with the data sheet and/or specifications or are free from material defects in design, material or workmanship. Dukosi Limited provide no warranty that the products are of satisfactory quality or are functionally safe. Products shall be used entirely at the customer's risk and only in accordance with the instructions and parameters issued by Dukosi Limited. The terms implied by Sections 11C, 11D and 11E of the Sale of Goods Act 1982 are, to the fullest extent permitted by law, excluded from these terms and conditions. Customers are made aware that the products are still undergoing testing therefore no warranty is given as to their safety and they are not for onward sale or use.

Dukosi Limited assume no liability for any loss or damage arising out of the application or use of any product or circuit. Dukosi Limited is not liable to the customer for any (a) loss of profits; (b) loss of sales or business; (c) loss of agreements or contracts; (d) loss of anticipated savings; (e) loss of use or corruption of software, data or information; (f) loss of or damage to goodwill; and (g) indirect or consequential loss.

Typical parameters that may be provided in Dukosi Limited's data sheets and/or specifications can and do vary in different applications and actual performance may vary over time. All operating parameters, including Typicals, must be validated for each customer application by customer's technical experts. Dukosi Limited does not convey any license under its patent rights nor the rights of others. Dukosi Limited products are not designed, intended, or authorized for use as components in systems intended for surgical implant into the body, or other applications intended to support or sustain life, or for any other application in which the failure of the Dukosi Limited product could create a situation where personal injury or death may occur. Should the customer purchase or use Dukosi Limited products for any such unintended or unauthorized application, the customer shall indemnify and hold Dukosi Limited and its officers, employees, subsidiaries, affiliates, and distributors harmless against all claims, costs, damages, and expenses, and reasonable attorney fees arising out of, directly or indirectly, any claim of personal injury or death associated with such unintended or unauthorized use, even if such claim alleges that Dukosi Limited was negligent regarding the design or manufacture of the part.

© Dukosi Limited 2024. All rights reserved. Material presented here may not be copied, reproduced, modified, merged, translated, stored, or used without prior consent from the copyright owner. All products and groups mentioned are trademarks or registered trademarks of their respective organizations.

#### **Contact Dukosi**



www.dukosi.com



<sup>2</sup> +44(0)131 445 7772



**Revision 1.1** Page 4 of 4